DMW2420S, AMTK, AOMTK

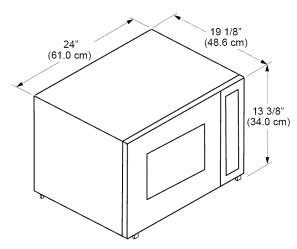
Document # PG12-007 Revised 10/02/11 Page 1/1



Distinctive™ Microwave Oven (Stainless Steel) and Built-In Trim Kits

PLANNING GUIDE

All tolerances: +1/16" (+1.6 mm), -0, unless otherwise stated



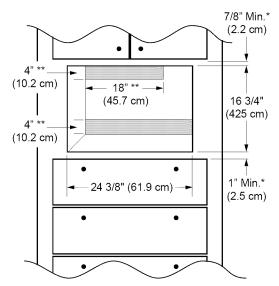
Shipping weight: 46 lbs.

Circuit required: 120 Vac, 15 Amp. dedicated, grounded, 3-prong electrical outlet

Total connected load: 13.0 Amp. @ 120 Vac, 60 Hz.

Interior dimensions: 10 1/2" H x 17 3/8" W x 18 5/8" D, interior walls are recessed

DMW2420 MICROWAVE SPECIFICATIONS



- * Minimum spacing: Includes additional space to avoid scraping/vibration.
- ** 120 Vac 15 Amp. 3-prong electrical outlet must be located in one of the shaded areas shown unless interior cabinet depth is more than 21" (53.3 cm).

MICROWAVE INSTALLATION WITH BUILT-IN TRIM KIT

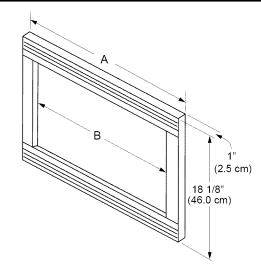


NOTE:

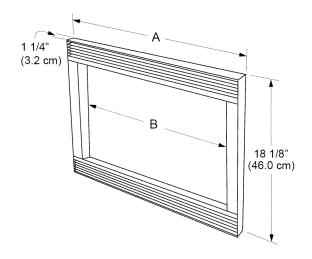
- Microwave is supplied with 42" (106.7 cm) power cord with a three prong grounding plug.
- 2. 3/4" (1.9 cm) platform (flush with cutout) required.
- 20" (50.8 cm) minimum interior cabinet depth required for AMTK and AOMTK built-in trim kits.
- See the Combination Installation (CI) section if installing with a wall oven or warming oven.

WARNING

- Observe all governing codes and ordinances during planning and installation. Contact your local building department for further information.
- This appliance must be installed in accordance with the accompanying installation instructions.



AMTK TRIM KIT DIMENSIONS (USED WITH DISTINCTIVE AND RENAISSANCE SERIES WALL OVENS)



AOMTK TRIM KIT DIMENSIONS (USED WITH DISCOVERY SERIES WALL OVENS)

Trim Kit Model #	(A) Overall Width	(B) Opening Width	Trim Kit Overlays	Approximate Shipping Weight
AMTK27	27" (68.6 cm)	24" (61.0 cm)	Top: 5/8" (1.6 cm) Bottom: 3/4" (1.9 cm)	12 lbs.
AMTK30	30" (76.2 cm)			12 lbs.
AMTK36	36" (91.4 cm)			16 lbs.
AOMTK27	27" (68.6 cm)			17 lbs.
AOMTK30	30" (76.2 cm)			18 lbs.