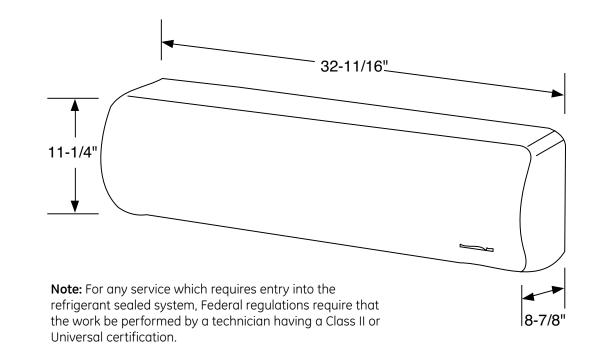
AE1CD14DM GE 14,000 BTU Ductless Split System Air Conditioner (Indoor Component)

Dimensions and Installation Information (in inches)

Optional Tube Kits

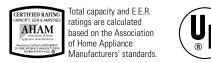
	14,000 BTU	
	TUE1650	TUE3250
Insulated Tubing	16'	32'
Wall Hole Sleeves (2)	Included	Included
Suction Line	0.5"	0.5"
Liquid Line	0.25"	0.25"



For answers to your Monogram,® GE Profile™ or GE® appliance questions, visit our website at ge.com or call GE Answer Center® service, 800.626.2000.



imagination at work

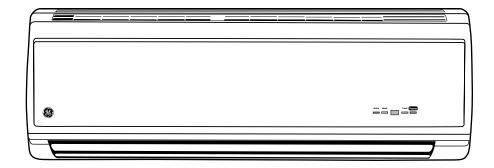


AE1CD14DM

GE 14,000 BTU Ductless Split System Air Conditioner (Indoor Component)

Features and Benefits

- 14,000 BTU/hr cooling
- R-410A Refrigerant
- Inverter Compressor Technology
- Auto/Cool/Fan/Dehumidify/Sleep/Timer/Circulaire™ Modes
- Full-Function Wireless Remote
- Uses 16' or 32' Tubing Kits
- Model AE1CD14DM Indoor component
- Model AE0CD14DM Outdoor component



For answers to your Monogram,® GE Profile™ or GE® appliance questions, visit our website at ge.com or call GE Answer Center® service, 800.626.2000.



imagination at work