
SEARS

owners manual

Model No. 486.24393



CRAFTSMAN® BROADCAST SPREADER

CAUTION: Read Rules for Safe Operation and Instructions Carefully

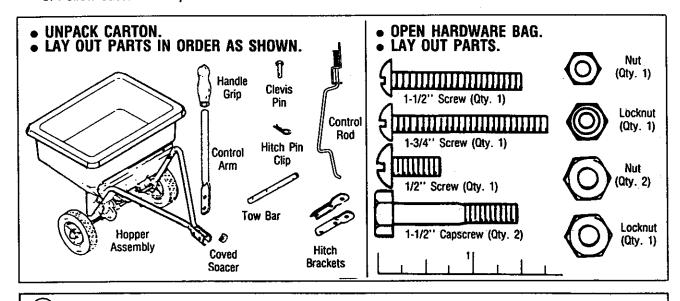
- Assembly
- Operation
- Customer Responsibilities
- Repair Parts

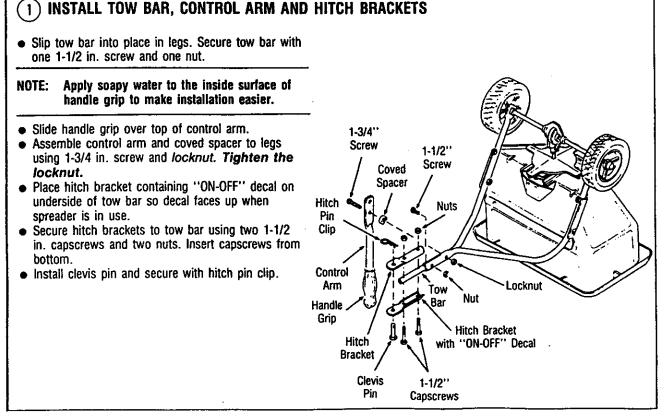
RULES FOR SAFE OPERATION

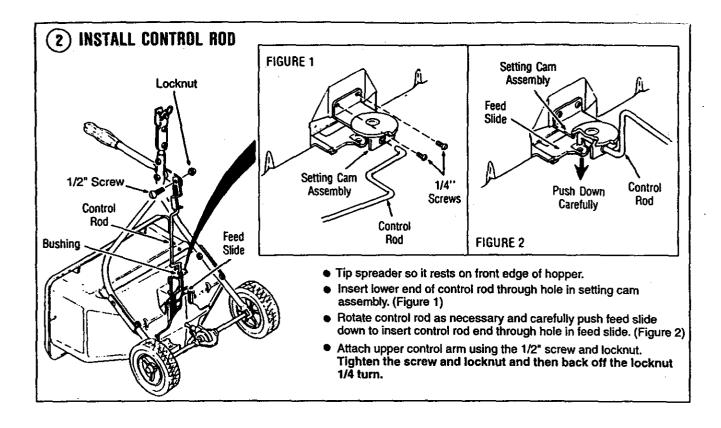
Remember, any power equipment can cause injury if operated improperly or if the user does not understand how to operate the equipment.

Exercise caution at all times, when using equipment.

- Read the towing vehicle owners manual, and safety rules before using the broadcast spreader attachment.
- 2. Never operate vehicle and broadcast spreader attachment without wearing substantial footwear.
- 3. Never allow children to ride or sit on broadcast spreader attachment, and do not allow adults to operate without proper instruction.
- 4. Always begin with transmission in low gear and gradually increase speed as conditions permit. (Recommended towing speed 3 M.P.H.)
- 5. When towing broadcast spreader, do not drive too close to a creek or ditch which could cause you to lose control.
- 6. Before operating vehicle on any grade (hill) refer to the safety rules in the vehicle owners manual concerning safe operation on slopes. Stay off steep slopes.
- 7. Read instructions and caution notes for handling/spreading of materials purchased for spreading.
- 8. Follow customer responsibilities and lubrication instructions as outlined in this manual.



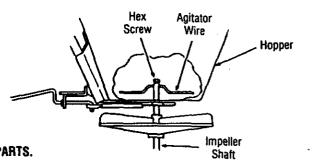




(3) INSTALL AGITATOR WIRE

- Loosen hex screw located at end of the impeller shaft inside the hopper and insert agitator wire through hole in shaft.
- Center the agitator wire in the shaft and make sure that the ends of the wire are an equal distance above the hopper bottom. Then tighten the screw, using care to avoid disturbing the agitator wire position.

NOTE: TIGHTEN ALL ATTACHING NUTS SECURELY, WITHOUT CAUSING DISTORTION OR BINDING OF PARTS.



HOW TO USE YOUR SPREADER

- 1. Set cam dial on #1 position and push control arm to the "OFF" position..
- 2. Move tractor onto flat surface and attach spreader.
- Before filling spreader, refer to the recommended spreader setting chart on pages 4-5. If you can not locate the material you have, use the following guidelines:

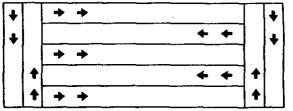
TYPE MATERIAL	SETTING AT 3 MPH	SPREAD WIDTH IN FEET			
FERTILIZER					
Powder	314 - 414	3 - 4			
Granular	314 - 414	5 - 7			
Pelleted	3¼ - 4¼	8 - 10			
Organic	6 - 7	6 - 8			
GRASS SEED					
Fine	31/4 - 41/4	6 - 7			
Coarse	41/2 - 51/2	8 - 9			

APPLICATION TIPS

Recommended towing speed: 3 MPH (Reduce flow setting for slower speed, and increase for higher speed).

NOTE: Always move flow control arm to the "OFF" position while filling spreader and when STOPPING or TURNING, to prevent excess fertilizer being released.

First apply material across both ends of the area - two or three passes are sufficient on each end. Then, apply material back and forth as shown:



NOTE: BROADCAST SPREADERS OPERATE BEST WITH SOLID MATERIALS. DISTRIBUTION OF POWDERS MAY VARY IN BOTH SPREAD WIDTH AND COVERAGE FROM TABLE SHOWN.

SEARS

owners manual

Model No. 486.24393

How to Order Repair Parts

CRAFTSMAN®

BROADCAST SPREADER

Always mention the Model Number when requesting service or repair parts for your snow blade.

All parts listed herein may be ordered from any Sears Service Center and most Sears stores.

WHEN ORDERING REPAIR PARTS, ALWAYS GIVE THE FOLLOWING INFORMATION:

- PRODUCT
- MODEL NUMBER
- PART NUMBER
- PART DESCRIPTION

If the parts you need are not stocked locally, your order will be electronically transmitted to a Sears Repair Parts Distribution Center for handling.

ON CRAFTSMAN SPREADER

For two years from date of purchase, when this Spreader is maintained and lubricated according to the operating and customer responsibilities instructions in the owner's manual, Sears will repair free of charge any defect in material or workmanship.

If this Craftsman Broadcast Spreader is used for commercial or rental purposes, this warranty applies for only 90 days from the date of purchase.

This warranty does not cover:

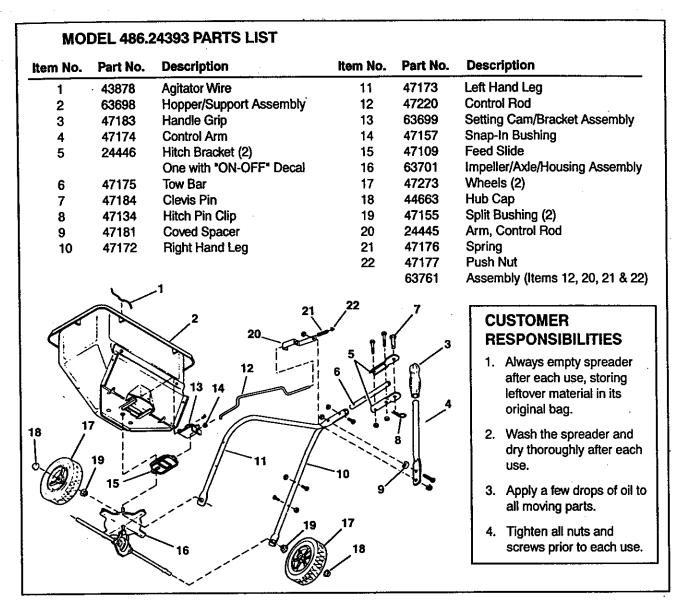
- Tire replacement or repair caused by punctures from outside objects (such as nails, thorns, stumps, or glass); and
- repairs necessary because of operator abuse or negligence, including the failure to maintain the equipment according to instructions contained in the owner's manual.

WARRANTY SERVICE IS AVAILABLE BY CONTACTING THE NEAREST SEARS SERVICE CENTER/DEPARTMENT IN THE UNITED STATES.

This warranty applies only while this product is in use in the United States.

This warranty gives you specific legal rights, and you may also have other rights which vary from state to state.

Sears, Roebuck and Co., D/698-731A, Hoffman Estates, IL. 60179



Recommended SPREADER SETTINGS

MANUFACTURER Brand	Coverage Lbs. 1,000 Sq. Feet	Recommended Setting	Spread Width	
GRASS SEED				
SCOTT & SONS Emerald Estate	.73	3 .	6 ft	
Shady Splendor	.93	4-1/2	6 ft	
Suddenly Elegant	1	4	7 ft	
Picture Pride	.88	3-1/4	6 ft	
Shady Area	.96	4-1/2	6 ft	
Playtime	.88	4	7 ft	
Quick Cover	4	5	9 ft	
Sun Mix	.76	4	`6 ft	
Shade Mix	.75	4-1/4	6 ft	
Sun & Shade Mix	.75	4-1/8	7 ft	
Wear & Tear Mix	.88	3-3/4	7 ft	
Quick Fix	4	5-1/2	7 ft	
Shade Survival	2.3	5	. 8 ft	
Drought Survival	2.3	5	8 ft	

MANUFACTURER Brand	Ratio	Coverage Lbs. 1,000 Sq. PL	Spreader Setting	Spread Width	MANUFACTURER Brand	Ratio	Coverage Lbs. 1,000 Sq. R.	Spreader Setting	Spread \
FERTILIZER			 		SCOTT & SONS				
BANDINI					Disease Control Plus Lawn Fertilizer	23-3-3	1, 52	3-1/4	6 ft
Maxi Green Lawn Food	24-2-4	4	3-1/2	8 ft	Lawn Repair Fertilizer	22-22-5	3, 2	3-1/2	6 ft
Supergreen Lawn Food	21-7-14	4	3-3/4	8 ft	Insect Control Plus Lawn Fertilizer	28-6-4	3, 1	3-1/2	7 ft
Superblade Grass Food	16-8-4	4	3-3/4	8 ft	Lawn Insect Control		1, 85	3-1/2	6 ft
Weed Control & Lawn Food	12-4-4	5	3-1/2	8 ft	Starter Fertilizer	17-23-6	4, 17	3-3/4	5 ft
EARTHGRO Best Lawn Food		8	5	6 ft	Turf Builder	29-3-4	3, 10	4	6 ft
Best Fall Fertilizer		12	6	6 ft	Turf Builder Plus 2	27-3-3	2, 9	5	6 ft
Best Sod Feeding					Turf Builder Plus Halts	28-3-4	2, 85	4	7 ft
and New Seeding	3-6-3	16	7-1/2	6 ft	Lawn Weed Control		1	3-1/2	4 ft
HOWARD JOHNSONS All Seasons Turf Food	26-3-3	4	3-3/4	8 ft	Halts Crabgrass Preventer Moss Control Plus Lawn Fertilizer	16-0-0	2 2 57	3-3/4	7 ft
All Seasons Weed & Feed	25-3-3	4	4	8 ft	Winterizer Lawn Fertilizer	19-3-12	3, 67 3, 68	3-1/2 4	5 ft
	2000				Summerizer Lawn Fertilizer	15-2-3		·	6 ft
Farm & Fleet Crabgrass Prevent Plus Fertilizer	22-3-11	4	4	8 ft	Lawn Pro Program	13-2-3	2, 37	3-1/2	6 ft
Hardware Hank Weed & Feed	10-6-4	4	3-1/2	8 ft	Step 1				
KOOS INC. Green Thumb Lawn Food	28-4-8	,, ,	,	6 ft	Crabgrass Preventer Plus Fertilizer	30-3-10	3	3-3/4	9 ft
Organic Lawn Fertilizer	10-1-4	3, 4	6-1/2	7 ft	Step 2 Weed Control Plus Fertilizer	32-3-4	2, 81	4	7 ft
LEBANON CHEMICAL CORP.	10"1"4] <u> [V</u>	0-1/2	710	Step 3				
Greenview Green Power	30-4-4	3	3-1/2	6 ft	Insect Control Plus Fertilizer	28-6-4	3, 1	4	7 ft
Greenview Green Start	9-17-9	4	3-3/4	7 ft	Step 4 Lawn Fertilizer	32-3-10	2, 81	3-1/2	à tr
Greenview Spring Crabicide		2	3-1/2	3 ft	Lawn Pro Starter Fertilizer		-, -,		V
Greenview Expel Dandelion Killer		2	3-3/4	3 ft	with Crabgrass Preventer	16-21-3	4, 4	4-1/4	. 7 ft
Greenview Crabicide Green Crab- grass Preventer & Lawn Fertilizer	19-4-4	4	3-1/2	7 ft	Lawn Pro Weed & Feed	27-3-6	2, 92	. 4	7 ft
Greenview Winter Green	10-16-20	3.4	3-1/2	7 (1	Lawn Pro Lawn Fertilizer	37-3-3	2, 43	- 3-1/2	7 ft
Greenview Bug Out Insect Control	70 10 20	2	3-1/2	7 ft	Lawn Pro Super Turf Builder	35-3-5	3, 21	3-3/4	7 ft
Green Gold Lawn Food	26-4-6	3, 5	3-1/4	6 ft	Lawn Pro Super Turf Builder Plus 2	24-3-3	2, 94	3-3/4	6 ft
Greens Keeper Fertilizer	20-4-10	5.5	4-1/4	8 ft	SEARS Superfine Lawn Food	27-3-3	3	3-1/2	4 ft -
Greens Keeper Fertilizer	10-6-4	10	5	10 ft	Pre-Emerge Crabgrass Control				
Country Club	18-5-9	5, 6	4	8 ft	& Fertilizer	25-3-3	3, 6	4-1/4	8 ft
ORTHO CONSUMER PRODUCTS					Superfine Weed & Feed	32-4-4	3	4	4 ft
Oftanol Grub Control Surface Insects		1,5	3-1/4	8 ft	Superfine Weed & Feed	25-3-3	3	3-3/4	6 ft
Soil Insects		3	4	8 fi	Superfine Professional Lawn Food	34-4-6	3, 2	3-3/4	6 ft
Dursban Grub & Insect Control Surface Insects		2 4	3-3/4	8 ft	VIGORO INDUSTRIES Deep Green Plus Fertilizer	30-4-6	3, 5	4	7 ft
Soil Insects			4-1/2	8 ft	Deep Green Plus Weed & Feed	24-4-6	4	4	7 ft
Diazinon Soil & Turl Insect Control (Settings are determined by type		2, 5	3-1/2 3-3/4	8 ft 8 ft	Deep Green Lawn Food	23-3-6	4	4	7 ft
of lawn) See package for details.		3	4	8 ft	Deep Green Weed & Feed	18-3-6	4	4	7 ft
Lawn & Garden Food (new Lawns)	16-16-16	10	4-3/4	7 ft	Deep Green Crabgrass Preventer Plus Lawn Food	8-3-6	4	3-3/4	8 ft
(established lawns) See package for details.		6, 25	4-1/4	7 ft	Starter Fertilizer	18-24-6	4	4-1/8	7 ft
PARKER FERTILIZER				<u> </u>	All American Lawn Food	20-10-5	4	3-7/8	7 ft
Sta-Green Lawn Fertilizer	27-3-6	4	4-1/4	6 ft	All American Weed & Feed	25-3-3	4	4	8 ft
Sta-Green Weed & Feed	27-3-6	3, 6	4-1/4	6 ft	All American Weed & Feed	10-6-4	4	4	7 ft
ACE HARDWARE Lawn Fertilizer for Florida Lawns	28-5-15	3, 2	3-1/2	8 ft_	All American Lawn Food All American Crabgrass Preventer	27-3-3	4	4-1/4	8 ft
Premium Weed & Feed	25-3-8	3. 2	3-3/4	8 ft	Plus Lawn Food	15-3-3	4	3-3/4	7 ft
Lawn, Shrub & Tree Fertilizer	16-4-8	6	4-1/4	8 It	Gro-Tone Fall Winter Starter Fertil.	12-23-18	3, 6	4	8 tt
Winterizer	22-4-16	3, 2	3-3/4	8 ft	Gro-Tone Weed Control	20.40	3.6	4.4/5	71:
RINGER Lawn Restore	9-4-4	10	7	8 ft	Plus Lawn Fertilizer Gro-Tone Lawn Fertilizer	30-4-6 30-4-6	3, 6 3, 6	4-1/8 4-1/8	7 ft 7 ft