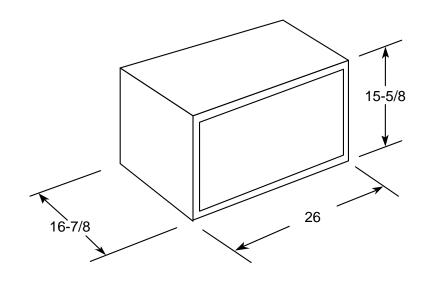
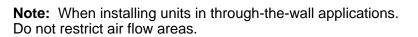


**GE Appliances** 

### AJCS10DC—"J Series" Cool Unit

Wall Case Dimensions (in inches)





For answers to your Monogram,<sup>®</sup>GE Profile Performance Series,<sup>™</sup> GE Profile,<sup>™</sup> GE, Hotpoint and RCA appliance questions, call GE Answer Center<sup>®</sup> service, 800.626.2000.

230/208V 15 Amp



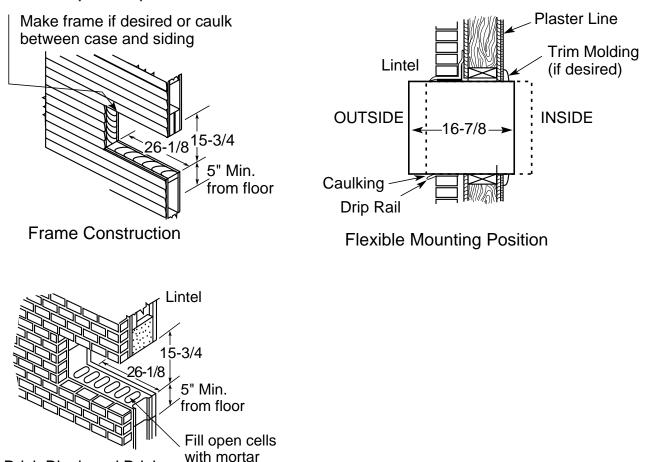
Tandem

Listed by Underwriters Laboratories



# AJCS10DC—"J Series" Cool Unit

#### **Dimensions (in inches)**



**Installation Information:** A finished opening of 26-1/8" x 15-3/4" clear of intrusions is required. Keep clearance of 4" from side walls. Brick veneer or frame walls should have wood studding surrounding case to provide firm anchoring with screws. Case can be fastened directly to brick or block walls with screws sunk in lead expansion shields.

For answers to your Monogram,<sup>®</sup>GE Profile Performance Series,<sup>™</sup> GE Profile,<sup>™</sup> GE, Hotpoint and RCA appliance questions, call GE Answer Center<sup>®</sup> service, 800.626.2000.



Listed by Underwriters Laboratories

**Brick Block and Brick** 

Frame Construction

or insulation



**GE Appliances** 

## AJCS10DC—"J Series" Cool Unit

### **Features and Benefits**

- Decorative Warm Gray-Beige Front
- 9,900/9,700 BTUH, 9.2/9.2 E.E.R., 230/208 Volts
- Fan Cycle Switch for Reduced Energy Consumption
- Variable Setting Thermostat
- 2 Cooling/2 Fan Only Speeds
- Wall Installation
- Slide-Out Filter for Easy Cleaning
- Exhaust for Air Exchange
- Slide-Out Chassis
- Wall Case–Optional Accessory (RAB46/47/48)
- Plug Type–Tandem