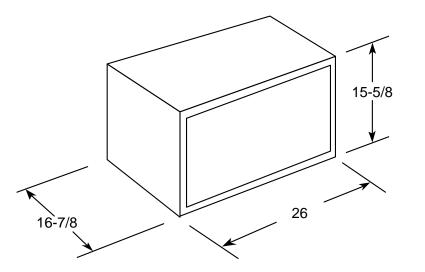


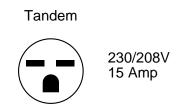
**GE Appliances** 

## AJCS09DCA—GE 230 Volt "J Series" Built-In Room Air Conditioner with Mechanical Controls

Wall Case Dimensions (in inches)



Note: When installing slide-out chassis units in through-the-wall applications, keep louvers free. Do not restrict air flow areas.



For answers to your Monogram,<sup>®</sup> GE Profile<sup>™</sup> or GE appliance questions, visit our website at GEAppliances.com or call GE Answer Center<sup>®</sup> service, 800.626.2000.



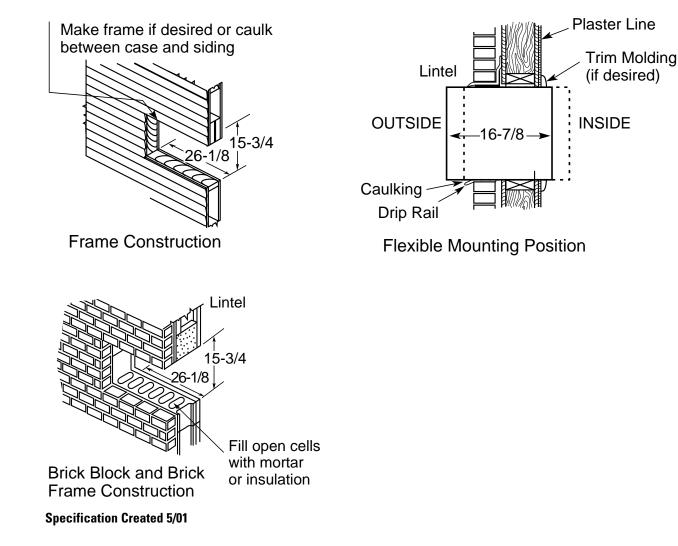
based on the Association

Listed by Underwriters Laboratories



# AJCS09DCA—GE 230 Volt "J Series" Built-In Room Air Conditioner with Mechanical Controls

### **Dimensions (in inches)**



**Installation Information:** A finished opening of 26-1/8" x 15-3/4" clear of intrusions is required. Keep clearance of 4" from side walls. Brick veneer or frame walls should have wood studding surrounding case to provide firm anchoring with screws. Case can be fastened directly to brick or block walls with screws sunk in lead expansion shields.

Note: Units should be caulked on all four sides of case to the building exterior to assure building integrity.

#### **Two Wall Cases for Tenant Option Installation**

When the air conditioner is offered as a tenant option, these wall cases provide protection against outside elements. RAB47-includes wall case, exterior grille and steel closure panels.

**RAB48**–includes wall case, exterior grille, steel closure panel and two layers of insulation.

#### Standard Wall Case RAB46

Solid-sided wall case fabricated of galvanized steel with baked enamel finish. Welded areas are coated with a sealing compound to help resist rust and corrosion. Polymer gasket surrounds opening to assure tight weather seal. Aluminum grille (RAG13) is included. Panels on interior and between case and grille provide weather protection prior to installation of chassis.provide firm anchoring with screws. Case can be fastened directly to brick or block walls with screws sunk in lead expansion shields.

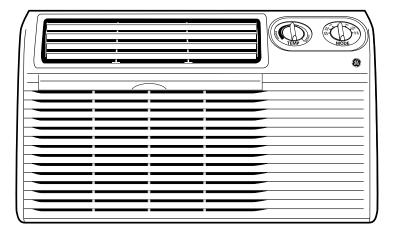
For answers to your Monogram,<sup>®</sup> GE Profile<sup>™</sup> or GE appliance questions, visit our website at GEAppliances.com or call GE Answer Center<sup>®</sup> service, 800.626.2000.







## AJCS09DCA—GE 230 Volt "J Series" Built-In Room Air Conditioner with Mechanical Controls



### **Features and Benefits**

- 8,900/8,700 BTUH, 230/208 Volts
- 9.5/9.5 E.E.R.
- Mechanical Controls with Variable Setting Thermostat
- 2 Cooling/2 Fan Only Speeds
- Fan Cycle Switch for Reduced Energy Consumption
- Slide-Out Chassis
- 250/210 Airflow (CFM) Roomside Hi/Low
- Exhaust for Air Exchange
- 2.5 Dehumidification (pints/hr)
- Slide-Out Filter for Easy Cleaning
- 935/915 Watts / 4.2/4.6 Amps
- Wall Case–Optional Accessory (RAB46/47/48)
- Plug Type–Tandem
- Rotary Compressor
- Model AJCS09DCA